ALLIUM L. SUBGEN. RHIZIRIDEUM SENSU LATO IN IRAN, TWO NEW RECORDS AND A SYNOPSIS OF TAXONOMY AND PHYTOGEOGRAPHY

F. Memariani, M. R. Joharchi & F. O. Khassanov

Memariani, F., Joharchi, M. R. & Khassanov, F. O. 2007 08 01: *Allium* L. subgen. *Rhizirideum* sensu lato in Iran, two new records and a synopsis of taxonomy and phytogeography. *-Iran. Journ. Bot.* 13(1): 12.-20. Tehran.

Based on botanical collections from NE Iran (Khorassan), two new rhizomatous *Allium* species are reported for the flora of Iran: *A. barsczewskii* Lipsky and *A. tenuicaule* Regel.

A taxonomic review of all rhizomatous *Allium* species occurring in Iran is provided based on new intrageneric classification of the genus. Supplementary data and notes on geographical distribution of most species are given. An identification key and some distribution maps are provided for the Iranian rhizomatous species.

Farshid Memariani (corresponding author) & Mohammad Reza Joharchi, Research Institute of Plant Sciences, Ferdowsi University, Mashhad, Iran. - Furkat O. Khassanov, Institute of Botany, Academy of Sciences, Tashkent, Uzbekistan.

Key words. Allium, Rhizirideum, new record, Khorassan, Iran.

گیاهان ریزوم دار جنس .Allium L در ایران: گزارش دو گونه جدید برای ایران و مروری بر ردهبندی و جغرافیای گیاهی فرشید معماریانی، محمدرضا جوهرچی و فورکت خسنوف دو گونه ریزومدار لیای، محمدرضا جوهرچی و فورکت خسنوف شمال شرق کشور (خراسان) گزارش میشوند. بر اساس جدیدترین طبقهبندی درون جنس Allium موقعیت تاکسونومیکی تمام گونههای ریزومدار این جنس در ایران مورد بازنگری قرار گرفته است و نقشههای پراکنش جغرافیایی و کلید شناسایی آنها به کمک اطلاعات تکمیلی از شمال شرق کشور ارائه می گردد.

INTRODUCTION

Allium L., an extremely polymorphous and complicated comprises taxonomically genus, approximately 750 species widely distributed over the holarctics from dry subtropics to boreal zone (Fritsch & Friesen 2002, Fritsch et al. 2001). It has a main centre of diversity in the mountainous areas of south-western and Middle Asia where widely distributed taxa as well as local endemics occur, and a second smaller one in North America (Friesen et al. 2006). Most of the species are hemicryptophytes or geophytes which are specially adapted to different environments by means of bulbous or rhizomatous storage organs (Cheremushkina 1992).

All rhizomatous species with basic chromosome number of 8 share many characters and, irrespective of

the different phylogenetic characters, have been included in the classical subgenus *Rhizirideum* sensu lato. It is the second largest group after subgen. *Allium* with about 210 species distributed mostly in Eurasia while a few species occur in temperate northeastern and subarctic regions of America (Hanelt *et al.* 1992, Fritsch & Friesen 2002).

In this paper, two species of rhizomatous Alliums are newly recorded for the flora of Iran based on botanical collections from NE Iran (Khorassan) preserved in Ferdowsi University Herbarium (FUMH). The identity of the reported species has been checked by the third author. A taxonomic review of Iranian *Allium* species included in subgenus *Rhizirideum* s. 1. with its recent classification based on molecular data and an identification key to all these species are given here. Supplementary data and notes on their

13 Allium subg. Rhizirideum in Iran

Species Habit	A. barsczewskii	A. xiphopetalum	
Leaves	\pm canaliculate, 1-3 mm wide	flat, falcate, 3-5 (-10) mm wide	
Umbel	commonly many-flowered	densely few-flowered	
Pedicels	unequal, ebracteolate	subequal, usually bracteolate	
Perianth	pale rose or rosy-violet, white	rosy-violet	
Anthers	yellow	mostly violet	

Table 1. Comparison of morphological characters in Allium barsczewskii and A. xiphopetalum.

geographical distribution have been provided including some distribution maps mainly based on herbarium records in FUMH and Middle Asia, and also in Flora Iranica (Wendelbo 1971), Flora of Iraq (Wendelbo 1985) and Flora of Turkey (Davis 1984).

NEW RECORDS FOR IRAN

Allium barsczewskii Lipsky

Khorassan: SW Bojnord, Salook Mts., 2400 m, Zangooei & Hosseinzade, 24473 (FUMH); SW Mashhad, 12 km from Majd to Binalood, 2250 m, Joharchi & Zangooei, 22008 (FUMH); N Mashhad, 50 km towards Kalat, 1250 m, Faghihnia & Zangooei, 23998 (FUMH); Kalat, Khesht Mts., 1500 m, Faghihnia & Zangooei, 29018 (FUMH); Mashhad towards Sarakhs, Ghorghore Mts., 1000 m, Joharchi & Zangooei, 21949 (FUMH); S Fariman, mountains around the Fariman Dam, 1500m, Zokaei, 882 (FUMH); NE Neyshabur, Binalood Mts., on the slopes facing to Fereizi, 2500 m, Rafeie & Zangooei, 26072A (FUMH); E Neyshabur, Kharve Bala, 1650-1750 m, Rafeie & Zangooei, 27005 (FUMH).

This species (Fig. 1), incorrectly spelled as *A. barszczewskii* (Gregory *et al.* 1998), was recorded by Wendelbo (1971) in Flora Iranica from Afghanistan and Pakistan with general distribution in Hindukush, Pamir - Alai and Tien Shan. According to the descriptions given in Flora Iranica (Wendelbo 1971) and Flora of USSR (Vvedensky 1968), the most important distinguishing features of this species from closely related *A. xiphopetalum* Aitch. & Baker are yellow anthers not violet ones, and the leaves which are more or less canaliculate not flat. In herbarium materials, comparison of a combination of characters in table 1 can be helpful.

Allium tenuicaule Regel

Khorassan: SW Mashhad, Moghan mountains, 2500 m, Joharchi, 33666 (FUMH); NE Neyshabur, Binalood Mts., on the slopes facing to Fereizi, 2500 m, Rafeie & Zangooei, 26072B (FUMH).

In Flora Iranica, Wendelbo (1971) reported this species from Afghanistan & Pakistan with general

distribution in Hindukush and Pamir - Alai mountains. This species can be easily distinguished from *A. barsczewskii* and *A. xiphopetalum* with its characteristic ovary apex crowned around the style base, and its shorter scapes and rhizomes with 10 - 20 (-30) cm and 1 - 2 cm long, respectively (Fig. 2).

NOTES ON TAXONOMY AND PHYTOGEOGRAPHY

The low number of recognizable characters in dried herbarium specimens presents difficulty in *Allium* taxonomy because it does not reveal any gross morphological derivative characters among intrageneric groups (Fritsch *et al.* 2002).

Wendelbo (1969) reported subgen. Rhizirideum (Koch) Wendelbo, as a new combination and status and in his treatment in Flora Iranica recorded only three sections for it: Rhizirideum, Schoenoprasum and Cepa. Fritsch (1992)reported that sections *Campanulata*, Oreiprason, Petroprason and Reticulato-Bulbosa form a peculiar group within the subgenus based on general similarities of their excretory canals. Hanelt et al. (1992) explicitly regarded subgen. Rhizirideum s. l. as a polyphyletic assemblage of different phylogenetic lines. Dubouzet *et al.* (1997) proposed the first molecular phylogeny of subgen. Rhizirideum s. l. based on nuclear DNA markers. In the most recent intrageneric classification of genus Allium, Friesen et al. (2006) have split this polyphyletic subgenus into six new subgenera and created morphologically relatively homogenous groups. The presence of visible rhizome was the key character of the former subgen. Rhizirideum. The phylogenetic analysis by Friesen et al. (2006) indicates that rhizomes independently evolved several times in the groups of the former subgen. Rhizirideum. Their newly defined sections are also monomorphic with regard to the bulb tunics, thus avoiding contradicting character distribution in the former subgenus.

According to the recent classification, all rhizomatous *Allium* species (subgen. *Rhizirideum* sensu lato) occurring in Iran (ten wild and one cultivated species) are divided into 3 new subgenera and 6 sections (table 2):




Fig. 1. Allium barsczewskii Lipsky




Fig. 2. Allium tenuicaule Regel, below picture shows ovary apex crowned around the style base.

1. Subgen. *Reticulatobulbosa* (Kamelin) N. Friesen 1a. Sect. *Scabriscapa* (Tscholok.) N. Friesen

A. scabriscapum Boiss. & Ky. is mainly distributed in montane and submontane areas of Alborz, Zagros and Khorassan-Koppet Dagh ranges and a few localities westward in E Anatolia, NE Iraq and Transcaucasia (Fig. 3a). A. eriocoleum Vved. is a very close species which grows in West Tien – Shan, but still they are separated.

1b. Sect. Campanulata Kamelin

The distribution range of *A. xiphopetalum* Aitch. & Baker stretches from Central Zagros and Alborz mountains to Khorassan-Koppeh dagh, Afghanistan and Pamir-Alai (Fig. 3b). New plant records of *A. barsczewskii* Lipsky and *A. tenuicaule* Regel from NE Iran in this paper extend the range of both species more westward specially for *A. barsczewskii* (Fig. 4).

A. tenuicaule is distinctly separated species and it grows in the high mountainous zone (higher than 2500 m) only. The group of *A. barsczewskii* (*A. jodanthum* Vved., *A. longiradiatum* Vved. and *A. lutescens* Vved.-endemics of West Tien-Shan) is highly complicated one. The main characters used by *Allium* taxonomists (form of the inflorescence, sizes of tepals and pedicles, color of anthers, form and width of the leaves) are variable. It could be very important to make DNA analysis of the above mentioned taxa in order to reveal the definition of the species level.

1c. Sect. Reticulatobulbosa Kamelin s. str.

A. brachyodon Boiss. is an endemic species to SW Iran in mountains of Fars province (Fig. 5). The occurrence of this species in Koppeh dagh was doubted by Wendelbo (1971) because of certain differences in flower morphology between the Koppeh dagh plants and the type specimen from Fars province.

2. Subgen. Polyprason Radic'.

2a. Sect. Falcatifolia N. Friesen

A. hymenorrhizum Ledeb. occurs in alpine zones of Damavand (Alborz) and north Afghanistan (Fig. 5) with general distribution in Central Asia and W Siberia (Wendelbo 1971, Vvedensky 1968).

3. Subgen. Cepa (Mill.) Radic'.

3a. Sect. Schoenoprasum Dumort.

Ecologically, A. schoenoprasum L. is a mesophytic species inhabiting moist and marshy places and remarkably showing the most widespread and continuous holarctic distribution with smallest genome size in the genus *Allium* (Ohri *et al.* 1998). In Iran, it occurs in southern slopes of Central Alborz and alpine zones of Sahand and Sabalan Mts., NW Iran (Fig. 5).

3b. Sect. Cepa (Mill.) Prokh.

Members of Sect. *Cepa* show a tendency towards adaptation to dry conditions with xerophilic characters (Dubouzet *et al.* 1997, Ohri *et al.* 1998). Usually

axillary bulbs are developed on short rhizomes. A gradual reduction of rhizome can be seen within the section, leading finally to a flat, disc-like corm or basal plate of the common onion, *A. cepa* L. (Fritsch & Friesen 2002).

A. oschaninii O. Fedtsch. is distributed in Central Asia, Afghanistan and NE Iran, ecologically growing on scree slopes . Finding a population of this species in Golestan National Park extends its range of distribution much further westward (Fig. 6):

Khorassan: W Bojnord, eastern parts of Golestan National Park, Almeh, 1700 m, Rafeie & Zangooei, 29549 (FUMH).

A. vavilovii M. Pop. & Vved. is an endangered subendemic species of Central Koppeh dagh range in Turkmenistan and NE Iran. Akhani (1999) reported this species for the first time in Iran from Golestan National Park. The second Iranian locality of this species was reported by Aydani (2004) from Aladagh mountains, Khorassan (Fig. 6):

Khorassan: W Bojnord, Darkesh, Piaz kuh (Allium Mt.), 35729 (FUMH).

Recently described *A. asarense* R. M. Fritsch & Matin is a local endemic in Central Alborz mountains (Karaj, Asara) where it grows on very steep scree and rocky slopes (Fig. 6). It is the second closest known relative of common onion (*A. cepa*) after *A. vavilovii* (Fritsch *et al.* 2001).

To conclude, *Allium* sect. *Campanulata* and *Allium* sect. *Cepa* are among rhizomatous species distributed in northeastern Iran and certain species of these two sections clearly show phytogeographical relationship of NE Iran and Middle Asia, like other many common species of these areas.

KEY TO RHIZOMATOUS ALLIUM SPECIES IN IRAN

- Bulbs ovoid in mature; scape obviously inflated in lower half; leaves withering in anthesis; perianth stellate, greenish-white (Subgen. *Cepa*, Sect. *Cepa*) 2 Bulbs ± cylindrical; scape not inflated; leaves growing in anthesis; perianth broadly to narrowly campanulate or tubular, coloured or white with colored nerves, rarely white
- 2. Leaves somewhat angular-cylindrical, hollow, erect 3 Leaves semi-cylindrical (flat above) or flat, solid, recurved 4
- 3. Scape slender above the inflated part; wild plants *A. oschaninii* O. Fedtsch. Scape fairly thick above the inflated part; cultivated plants *A. cepa* L.
- 4. Leaf blades flat; the visible sheath parts approximately much shorter than the diameter of the blades; basal parts of inner filaments triangular with small teeth *A. vavilovii* M. Pop. & Vved.

17 Allium subg. Rhizirideum in Iran

IRAN. JOURN. BOT. 13 (1), 2007

Table 2. Classification and phytogeographical groups of rhizomatous *Allium* species in Iran. Abbreviations: *Cam.=Campanulata*, *Cep.=Cepa*, *Fal.=Falcatifolia*, *Ore.=Oreiprason*, *Pol.=Polyprason*, *Ret.= Reticulatobulbosa*, *Rhi.=Rhizirideum*, *Sca.=Scabriscapa*, *Sch.=Schoenoprasum*

Species	Old classification ¹ Subgenus / Section	New classification ² Subgenus / Section	Chorotype ³
1. A. scabriscapum Boiss. & Ky.	Rhi. / Cam.	Ret. / Sca.	$IT^{W\&C}$
2. A. xiphopetalum Aitch. & Baker	Rhi. / Cam.	Ret. / Cam.	$IT^{C\&E}$
3. A. barsczewskii Lipsky	Rhi. / Cam.	Ret. / Cam.	IT^{E}
4. A. tenuicaule Regel	Rhi. / Cam.	Ret. / Cam.	IT^{E}
5. A. brachyodon Boiss.	Rhi. / Ret.	Ret. / Ret.	(endemic) IT^{W}
6. A. hymenorrhizum Ledeb.	Rhi. / Ore.	Pol. / Fal.	ES - IT
7. A. schoenoprasum L.	Rhi. / Sch.	Cep. / Sch.	Subcosmopolitan
8. A. oschaninii O. Fedtsch.	Rhi. / Cep.	Сер. / Сер.	IT^{E}
9. A. vavilovii M. Pop. & Vved.	Rhi. / Cep.	Cep. / Cep.	(subendemic) IT^{KK}
10. A. asarense R. M. Fritsch & Matin	Rhi. / Cep.	Cep. / Cep.	(endemic) IT Alborz
11. A. cepa L.	Rhi. / Cep.	Сер. / Сер.	Cultivated

1. According to Hanelt et al. (1992) and partly extracted from Gregory et al. (1998).

2. Based on recently classification by Friesen et al. (2006).

3. The terminology and delimitation of the phytogeographical groups are based on Akhani (1998).

Leaf blades semi-cylindrical; the visible sheath parts much longer than the width of the blades; basal parts of inner filaments triangular without small teeth *A. asarense* R. M. Fritsch & Matin

- 5. Leaves fistulous, cylindrical (Subgen. *Cepa*, Sect. *Schoenoprasum*) *A. schoenoprasum* L. Leaves not fistulous, flat to ± cylindrical 6
- 6. Outer bulb tunics ± entire (Subgen. *Polyprason*) *A. hymenorrhizum* Ledeb.

Outer bulb tunics reticulate-fibrous (Subgen. *Reticulatobulbosa*) 7

- 7. Filaments clearly longer than tepals, apparently with a tooth on each side A. brachyodon Boiss.
 Filaments as long as or shorter than tepals, without teeth on both sides 8
- Perianth (4-) 6 mm long, broadly campanulate, yellow (in dry material white with brown nerves). *A. scabriscapum* Boiss. & Ky.

Perianth 7-14 mm long, campanulate, red to violet or purple 9

9. Ovary apex crowned around the style base; scape 10-20 (-30) cm long *A. tenuicaule* Regel Ovary apex not crowned; scape (20-) 30-60 cm long

10

10. Anthers yellow; leaves \pm canaliculate

A. barsczewskii Lipsky Anthers violet; leaves flat

A. xiphopetalum Aitch. & Baker

ACKNOWLEDGMENTS

We gratefully acknowledge Dr. Reinhard M. Fritsch (Institute of Plant Genetics and Crop Plant Research, Gatersleben, Germany) for critically reading the manuscript and his very helpful comments on the first draft of the paper. We also thank the staff assistance of FUMH.

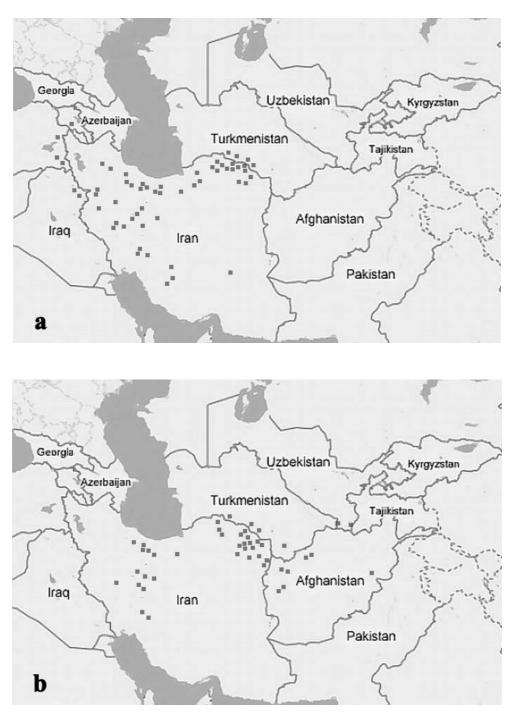


Fig. 3. Distribution map of a) Allium scabriscapum and b) A. xiphopetalum

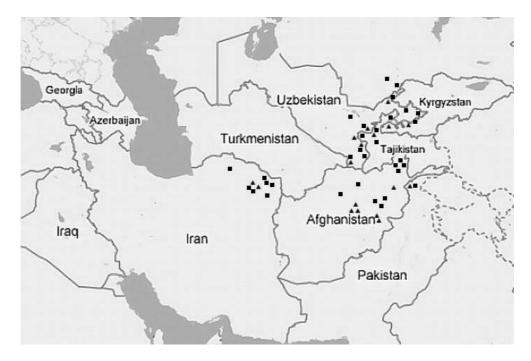


Fig. 4. Distribution map of two new Allium records for Iran: A. barsczewskii (square) and A. tenuicaule (triangle)

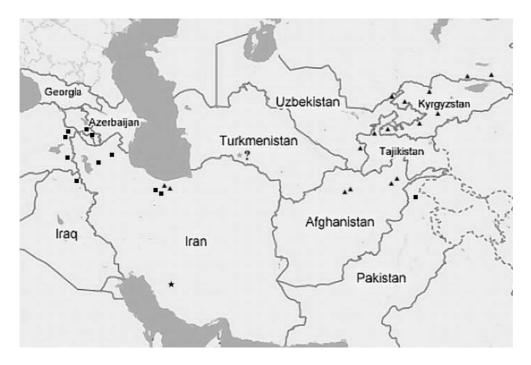


Fig. 5. Distribution map of A. brachyodon (star), A. hymenorrhizum (triangle) and Allium schoenoprasum (square) in Iran and adjacent countries.

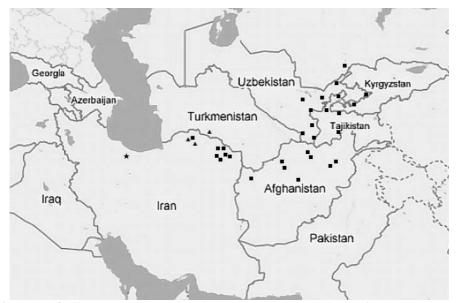


Fig. 6. Distribution map of Allium sect. Cepa: A. oschaninii (square), A. vavilovii (triangle) and A. asarense (star).

REFERENCES

- Akhani, H. 1998: Plant biodiversity of Golestan National Park, Iran. -Stapfia 53: 1-412.
- Akhani, H. 1999. Studies on the flora and vegetation of Golestan National Park, NE Iran III. Three new species, one new subspecies and fifteen new records for Iran. -Edinb. J. Bot. 56(1): 1-31.
- Aydani, M. 2004: A floristic study of Darkesh protected area in NW Khorassan province. M.Sc. thesis, Tehran Islamic Azad University, 232 pp.
- Cheremushkina, V. A. 1992: Evolution of life forms of species in subgenus Rhizirideum (Koch) Wendelbo, genus Allium L. In: Hanelt, P. et al. (eds.), The Genus Allium – Taxonomic Problems and Genetic Resources. Gatersleben, Germany, 27-34.
- Davis, P. H. (ed.). 1984: Flora of Turkey and East Agean Islands, Vol. 8. -University Press, Edinburgh.
- Dubouzet, J. G., K. Shinoda & N. Murata. 1997: Phylogeny of Allium L. subgenus Rhizirideum (G. Don ex Koch) Wendelbo according to dot blot hybridization with randomly amplified DNA probs.
 Theor. Appl. Genet. 95: 1223-1228.
- Friesen, N., R. M. Fritsch and F. R. Blattner. 2006: Phylogeny and new intrageneric classification of Allium L. (Alliaceae) based on nuclear rDNA ITS sequences. -Aliso 22: 372-395.
- Fritsch R. M. 1992: Septal nectaries in the genus Allium shape, position and excretory canals. In: Hanelt, P. et al. (eds.), The Genus Allium Taxonomic Problems and Genetic Resources. Gatersleben, Germany, 77-85.
- Fritsch R. M., F. Matin and M. Klaas. 2001: Allium vavilovii M. Pop. et Vved. and a new Iranian species are the closest among the known relatives

of the common onion, A. cepa L. (Alliaceae). -Gen. Res. Crop Evol. 48: 401-408.

- Fritsch R. M. and N. Friesen. 2002: 1. Evolution, Domestication and Taxonomy. In: Rabinowitch, H. D. and L. Currah (eds.), Allium Crop Science: Resent Advances. CABI Publishing, Wallingford, UK, 5-30.
- Fritsch R. M., F. O. Khassanov and F. Matin. 2002: New Allium taxa from Middle Asia and Iran. -Stapfia 80: 381-393.
- Gregory, M., R. M. Fritsch, N. W. Friesen, F. O. Khassanov and D. W. Mc Neal. 1998. Nomenclator Alliorum: Allium names and synonyms – a world guide. -Royal Botanic Garden, Kew, UK, 83 pp.
- Hanelt, P., J. Schulze-Motel, R. M. Fritsch, J. Kruse, H. Maass, H. Ohle and K. Pistrick. 1992: Infrageneric grouping of Allium – the Gatersleben approach. In: Hanelt, P. et al. (eds.), The Genus Allium – Taxonomic Problems and Genetic Resources. Gatersleben, Germany, 107-123.
- Ohri, D., R. M. Fritsch and P. Hanelt. 1998: Evolution of genome size in Allium L. (Alliaceae). -Pl. Syst. Evol. 210: 57-86.
- Vvedensky, A. I. 1968: Allium L. In: Komarov, V. L. (ed.), Flora of the USSR, vol. IV (translated from Russian), Jerusalem, 87-216.
- Wendelbo, P. 1969: New subgenera, sections and species of Allium. -Bot. Notiser 122: 25-37.
- Wendelbo, P. 1971L: Alliaceae. In: Rechinger, K. H. (ed.), Flora Iranica. -Akademische Druck-und Verlagsanstalt, Graz, No. 76.
- Wendelbo, P. 1985: Liliaceae. In: Townsend, C. C. (ed.), Flora of Iraq, Vol. 8. Whitefriars Press, Tonbridge. 42-183.